# Anxiety Toolbox Student Workbook





\*Adapted for JMU use with permission from Cal Poly Counseling Services

### **Table of Contents**

Welcome	Page 3
Frequently Asked Questions	Page 4
Workshop Series Worksheets	Page 5
Part 1 Worksheets	Page 6
Session 1: Stress Curve	Page 7
Session 1: Anxiety-Avoidance vs Exposure Graph	Page 7
Session 1: Fight or Flight Response	Page 8
Session 1: Cross Sectional Formulation (example)	Page 9
Session 1: Cross Sectional Formulation (blank)	Page 10
Session 1: Common Anxiety Symptoms	Page 11
Session 1: Feelings Wheel	Page 12
Session 1: Sleep Hygiene	Page 13
Session 1: Homework Assignment	Page 14
Session 1: Cross Sectional Formulation (blank)	Page 15
Part 2 Worksheets	Page 18
Session 2: Cross Sectional Formulation (example)	Page 19
Session 2: Unhelpful Ways of Thinking	Page 20
Session 2: Identifying Triggers Worksheet	Page 21
Session 2: Homework Assignments	Page 22
Session 2: Homework: Identifying Triggers	Page 23
Session 2: Cross Sectional Formulation (blank)	Page 25
Part 3 Worksheets	Page 28
Session 3: Alternative Response Worksheet (example)	Page 29
Session 3: If You're Having Trouble	Page 30
Session 3: Alternative Response Worksheet (blank)	Page 32
Session 3: Pleasant Activities	Page 35
Session 3: My Plan for Managing Anxiety	Page 36
Appendix	Page 38
Stress versus Anxiety	Page 39
Understanding Anxiety Disorders	Page 40
Grounding Exercises	Page 41
Breathing Exercises	Page 43
JMU/Off-Campus Resources	Page 44
Digital Resources, Apps, & Books	Page 45

### Welcome!

Welcome to <u>Anxiety Toolbox</u>, a fast-paced, 3-session specialized workshop series intended to help increase your understanding and knowledge about anxiety. The goal is to provide you with some skills to recognize and manage symptoms you may be experiencing. We hope you find it helpful.

The goal of this workshop series is to provide you with life-long tools you can use while facing anxiety-triggering situations. Remember, this intervention is not intended to "get rid of" your anxiety. While occasionally unpleasant, some anxiety can actually be a helpful and motivating emotion. Our hope is that these three sessions provide you with a jumping board from which to integrate skills into your daily life in the service of reducing anxiety.

By the end of this course, you will have received a lot of information and at times it may feel overwhelming. Remember that like any skill (e.g., learning to ride a bike), the skills you will learn in <u>Anxiety Toolbox</u> take time and practice to master. At times, you may encounter obstacles and/or find it difficult to integrate these skills into your daily life. That's okay, it's how change works, and as with all change, it's important to practice as much as you can, even after encountering setbacks.

Think of your practice of these skills as a form of "mental health hygiene." At the outset, it may seem tedious and you may question why you need to practice these skills so often. Think of it like dental hygiene—you brush your teeth multiple times a day to prevent the buildup of plaque and ultimately to prevent cavities. Similar to brushing your teeth, daily practice prevents a buildup of anxiety and stress over time. The more you practice and use these skills as part of your daily routine, the less tedious they may seem because they simply become a regular part of daily life.

If you would need to connect with additional mental health support services, you can go to the Counseling Center (CC) for a <u>first-visit</u> appointment to meet with a clinician and explore mental health resource recommendations. JMU Students also have free access to telehealth individual counseling, 24/7 on demand TalkNow support, health coaching, and more through TimelyCare (<u>www.timelycare.com/jmu</u>). For more mental health resource information, visit: <u>jmu.edu/counselingctr</u> or contact the CC at (540)-568-6552.

#### Frequently Asked Questions (FAQ)

#### What is Anxiety Toolbox?

Anxiety Toolbox is a fast-paced three-session specialized workshop series specifically designed to help people who struggle with a variety of anxiety-related concerns (e.g., panic attacks, Generalized Anxiety, test anxiety). The goal of this series is to provide education on anxiety and to teach coping skills for managing anxiety symptoms.

#### Why does Anxiety Toolbox use a 3-part model?

Participating in Anxiety Toolbox over the course of three 50-minute workshops allows time to learn the concepts and practice between sessions. It also allows more flexibility to participate and practice these skills, even with a busy schedule.

#### What if I need more than 3 workshops to learn the model?

You are not alone. The skills taught in Anxiety Toolbox are difficult and take time to build. For this reason, we encourage you to practice the skills presented. And, to consider connecting with additional support services if needed.

#### What if I don't feel comfortable in groups?

Many people can feel a little anxious about participating in a group learning environment. Anxiety Toolbox is not group counseling. It is structured and curriculumdriven, like an academic class. You are not required to speak to the entire group if you do not feel comfortable doing so. The facilitator(s) respect each participant's right to share only what they are comfortable sharing and never require you to share sensitive or potentially embarrassing information about yourself.

#### What if I have an urgent need to see a counselor during Anxiety Toolbox?

If you are currently connected to a provider, follow up with your provider. If you need assistance in connecting with resources, reach out to the <u>Counseling Center</u> and/or <u>TimelyCare</u>.

#### Why do I have to do homework?

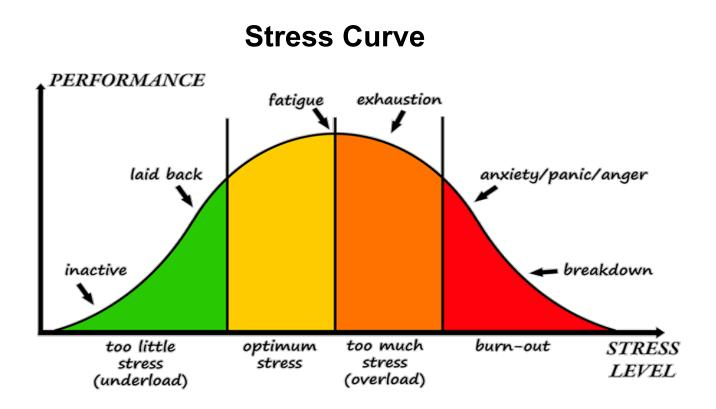
The focus of this workshop is on building skills to cope with anxiety; in order to achieve that goal, regular practice is essential. The more you practice, the more you may find you get out of this workshop. The assignments are for you and only you, in the service of your own personal growth. You will not be required to provide your responses at any time during this workshop; however, it's important to bring your responses as you may be asked to look back on or elaborate on a prior assignment during the workshop.

#### What if I didn't do my homework?

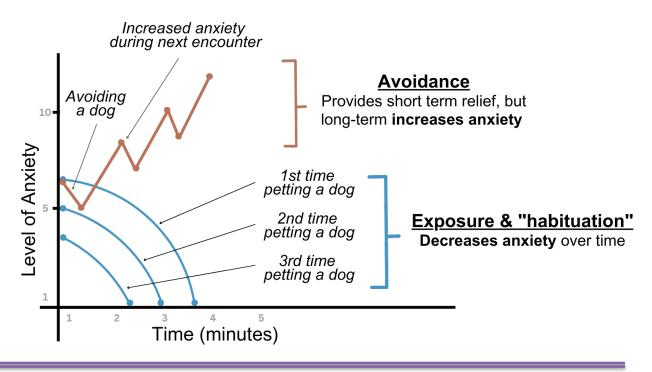
We encourage you to attend all 3 parts of Anxiety Toolbox, regardless of whether or not you were able to complete the homework. If you forget your workbook, we can provide you a new one. We can also assist you in working on examples during the workshop.

# WORKSHOP WORKSHEETS

# PART 1: ANXIETY 101

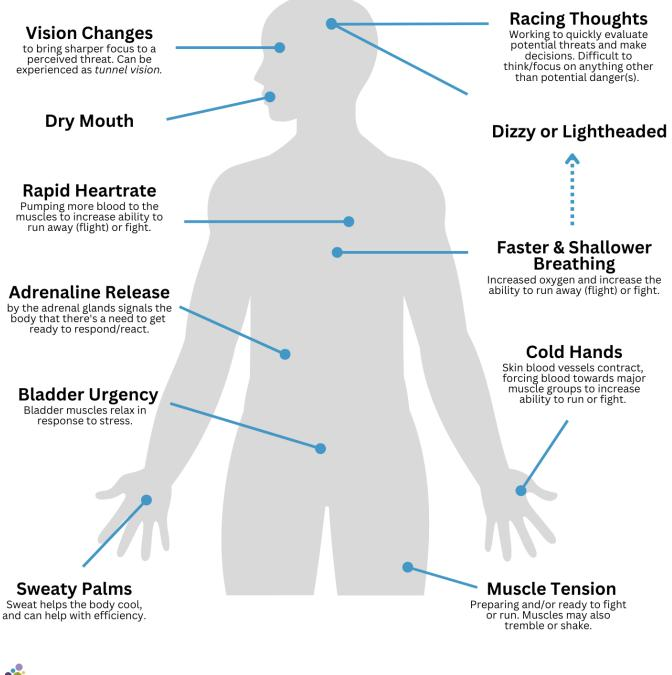


### **Anxiety – Avoidance vs Exposure Graph**



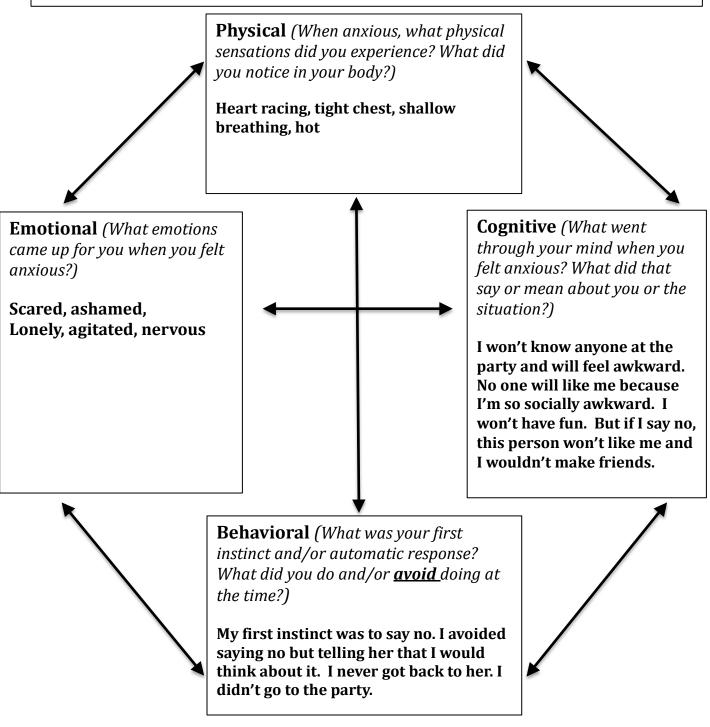
### **Fight or Flight Response**

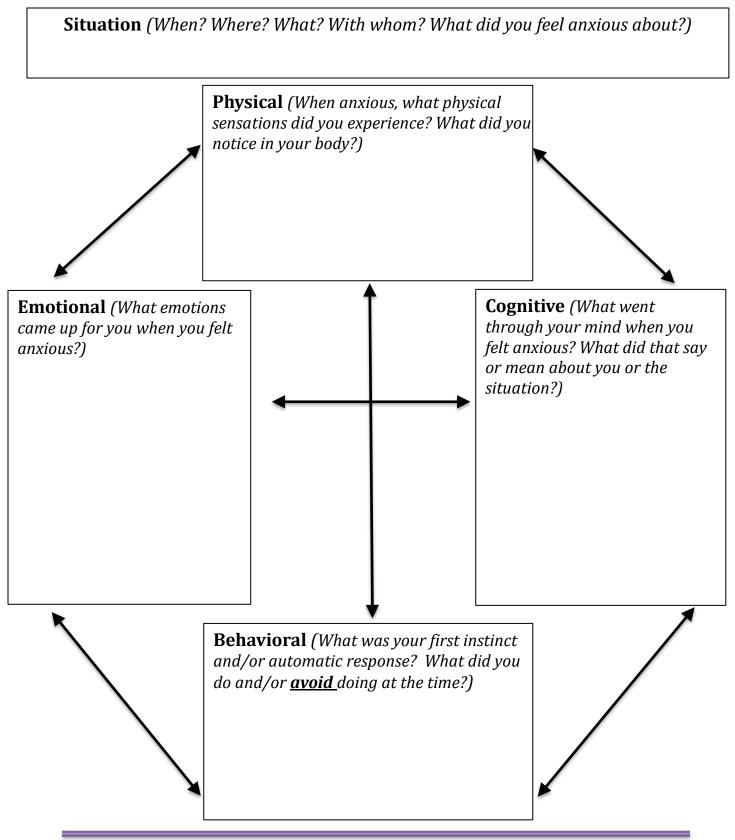
The **sympathetic nervous system** activates to prepare the body to fight or run away from a perceived threat. These changes can be **helpful in dangerous situations**, but can be uncomfortable and **unhelpful when activated during everyday non-threatening situations** where the physiological symptoms may make tasks more challenging (e.g., taking a test, public speaking, etc.).





**Situation** (When? Where? What? With whom? What did you feel anxious about?) A student invited me to a party in my residence hall, but I didn't know her very well and felt anxious about going.





### **Common Anxiety Symptoms**

#### **Physical Symptoms**

- Increased heart rate
- o Shortness of breath
- $\circ$  Chest pain or pressure
- Choking sensation
- Dizziness, lightheadedness
- Sweating, hot flashes, chills
- Nausea, upset stomach, diarrhea
- Trembling, shaking
- Weakness, unsteadiness, faintness
- Tense muscles, rigidity
- Dry mouth
- Other: \_\_\_\_\_

#### **Behavioral Symptoms**

- Avoidance of threat cues or situations
- o **Escape**, flight
- Pursuit of safety, reassurance
- Restlessness, agitation, pacing
- Hyperventilation
- Freezing, motionlessness
- Difficulty speaking
- Other:\_\_\_\_\_

#### **Cognitive Symptoms**

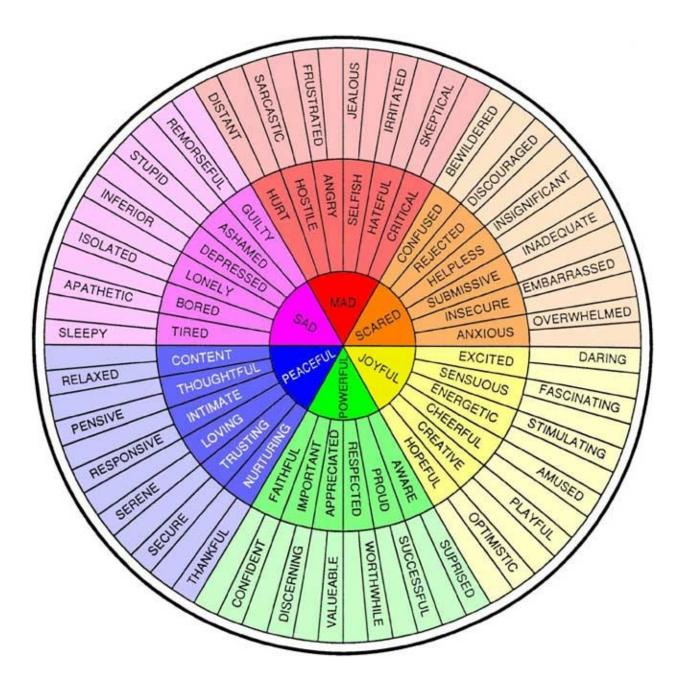
- Fear of losing control, being unable to cope
- Fear of physical injury or death
- Fear of "going crazy"
- Fear of negative evaluations by others
- Frightening thoughts, images, or memories
- Perceptions of unreality or detachment
- Poor concentration, confusion, distractibility
- Narrowing of attention, hypervigilance for threat
- Poor memory
- Difficulty in reasoning, loss of objectivity
- Other:\_\_\_\_\_

#### **Emotional Symptoms**

- Feeling nervous, tense, wound up
- Feeling frightened, fearful, terrified
- Being edgy, jumpy, jittery
- Being impatient, frustrated
- Other: \_\_\_\_\_

Adapted from The Anxiety and Worry Workbook by Clark and Beck





### Sleep Hygiene

**What is Sleep Hygiene?** 'Sleep hygiene' is the term used to describe good sleep habits. Considerable research has gone into developing a set of guidelines and tips which are designed to enhance good sleeping, and there is much evidence to suggest that these strategies can provide long-term solutions to sleep difficulties.

1. **Get regular.** Go to bed and get up at more or less the same time every day, even on weekends and days off!



- 2. **Get up & try again.** Go to sleep only when tired. If you haven't been able to fall asleep after 30 minutes, get up and do something calming (not stimulating) until you feel sleepy, then return to bed and try again.
- 3. Avoid caffeine & nicotine. Avoid consuming any caffeine (coffee, tea, soda, chocolate) or nicotine (cigarettes) for at

least 4-6 hours before going to

interfere with falling asleep

bed. These act as stimulants and



- 4. **Avoid alcohol**. Avoid alcohol for at least 4-6 hours before bed because it interrupts the quality of sleep.
- 5. **Bed is for sleeping.** Do not t to use your bed for anything other than sleeping and sex, so that your body comes to associate bed with sleep.
- 6. **Electronics Curfew.** Don't use back-lit electronics 60 minutes prior to bed, as the artificial light prevents hormones and neurons that promote sleep.



- 7. **The right space.** Make your bed and bedroom quiet and comfortable for sleeping. An eye mask and earplugs may help block out light and noise.
- 8. **No naps.** Avoid taking naps during the day. If you can't make it through the day without a nap, make sure it is for less than an hour and before 3pm.
- 9. **Sleep rituals**. Develop rituals to remind your body that it is time to sleep, like relaxing stretches or breathing exercises for 15 minutes before bed.
- 10.**No clock-watching**. Checking the clock during the night can wake you up and reinforces negative thoughts such as "Oh no, look how late it is, I'll never get to sleep."
- 11. Keep daytime routine the same. Even if you have a bad night sleep it is important that you try to keep your daytime activities the same as you had planned. That is, don't avoid activities because you feel tired. This can reinforce the insomnia.

Adapted from http://www.cci.health.wa.gov.au

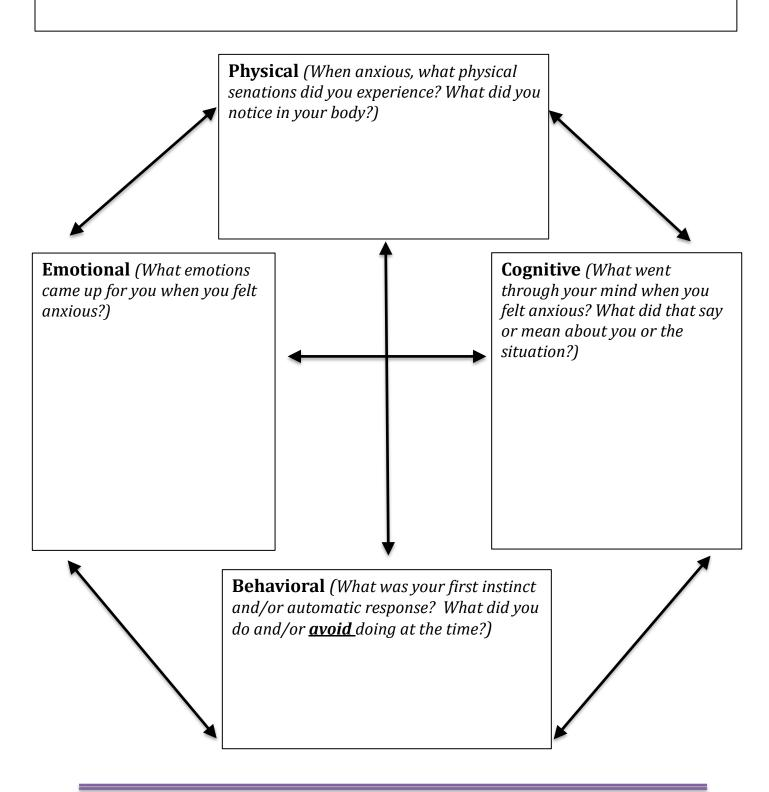
### **PART 1: Homework Assignment**

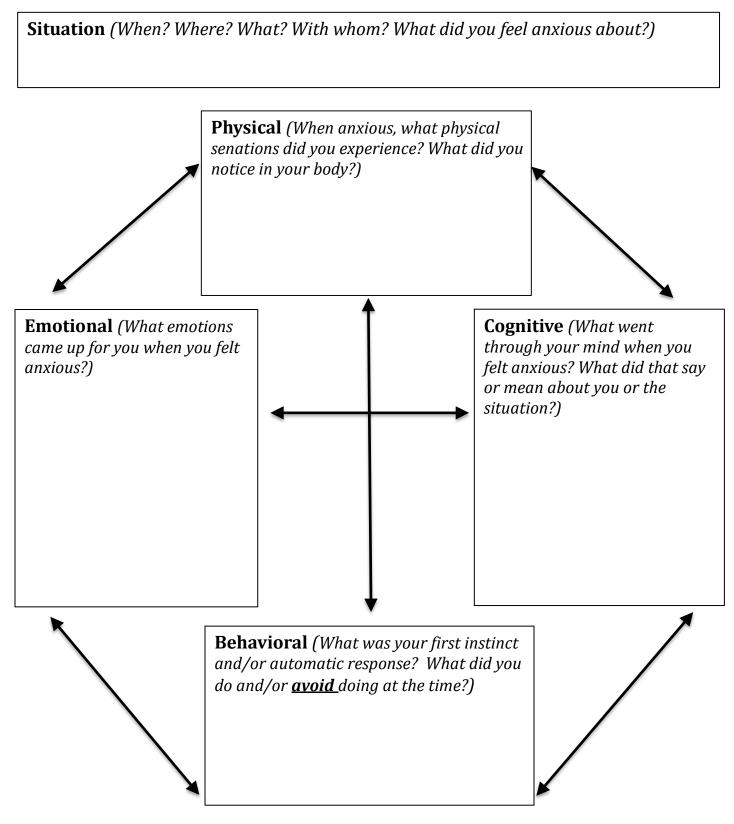
**Homework 1**: Complete at least 1 Simple Cross Sectional Formulation worksheet for review next week (multiple blank copies provided starting on page 15)

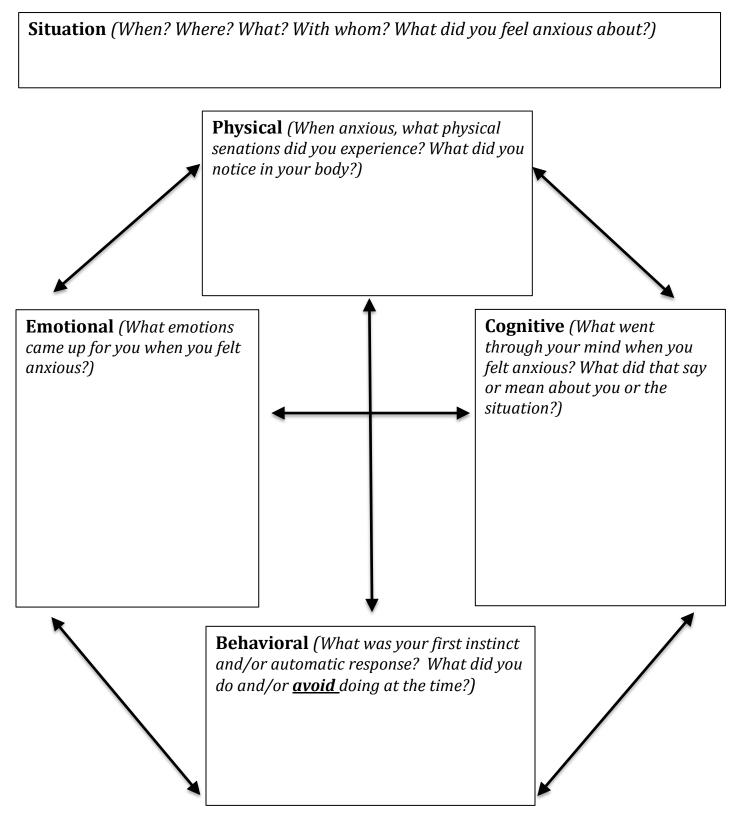
Homework 2: Practice Deep Breathing

Homework 3: Implement 1 Sleep Hygiene Tip

**Situation** (When? Where? What? With whom? What did you feel anxious about?)

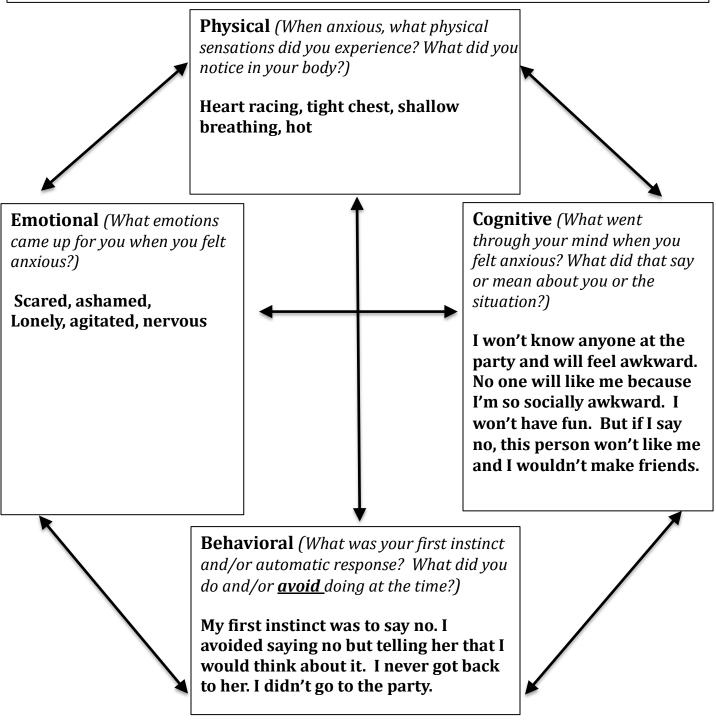






# PART 2: AUTOMATIC THOUGHTS AND UNHELPFUL COGNITIONS

**Situation** (When? Where? What? With whom? What did you feel anxious about?) A student invited me to a party in my residence hall, but I didn't know her very well and felt anxious about going.



### **Unhelpful Ways of Thinking**

#### All or Nothing

Black-and-white or Dichotomous Thinking

Instead of viewing things on a continuum, you **see situations in distinct categories** (e.g., good or bad, success or failure). And, the positive category is difficult to achieve because anything less than perfect is failure.

#### Disqualifying the Positive



Frequently **minimizing or discounting** your positive behaviors. You may ignore, reject, or filter out positive experiences in a way that undermines your successes. You may explain away positives by attributing them to something external.

#### Mind Reading



Assuming you know what someone is

thinking and how they'll react. However, you have not actually gotten their feedback or checked the accuracy of your beliefs. This can give you a skewed version of what is really occurring, and keeps you from knowing what people think or how they perceive you.

#### **Emotional Reasoning**



You believe that because you feel something strongly, that it must be true,

even if there is evidence to the contrary. Intense emotions are difficult to ignore. While our feelings are real, emotions do not necessary represent reality. Just because you are feeling really anxious during a conversation does not mean it is going badly. Feelings are not facts.

#### **Magnification or Minimization**



**Overly exaggerating or minimizing the importance** of something (e.g., events, achievements, skills, etc.). You may focus on mistakes as overly important and believe your achievements unimportant. Or, you may magnify positive achievements or qualities in others while minimizing or discounting your own strengths and skills.





Predicting the future, and **assuming the worst case scenario** even if there's little evidence or it's unlikely to happen. This can lead to avoidance, and can prevent you from gaining new evidence/skills.

#### **Over Generalization**



You see a pattern or set expectations based on one experience/event, and broadly over apply conclusions to different situations. This might look like thinking "**nothing** good **ever** happens."or "I'll **never** succeed."

#### Should Statements



Having fixed, rigid, beliefs about how you and everyone should behave and act. These are often precise, somewhat perfectionistic standards. "I should always be in control" "I must always be perfect" "I should never get anxious." This can create extremely high, impractical standards for yourself and/or others.

#### Labeling



You apply **concrete, global labels** to yourself, others, and/or situations. Labeling often ignores context, and can prevent you from coping with the situation. Instead, if you use unforgiving, negative labels, that begin to feel true, and often contribute to feeling hopeless and stuck. There is a difference between noticing a mistake you made and labeling yourself a failure.

#### Personalization



Taking responsibility or blaming yourself for something that happened or another person's actions or feelings, even though it was not because of you. Negative self-talk, self doubt, and feelings of unwarranted guilt or regret can be triggered by this unhelpful way of thinking.



### Identifying Triggers Worksheet

While at times it may be difficult to identify a trigger, understanding your triggers for anxiety is an important step in helping you know when to implement and/or emphasize practice of the coping strategies you will learn in Anxiety Toolbox. Triggers can be external events (e.g., a test) or internal stimuli (e.g., a physical sensation or emotion) that led to your experience of anxiety (i.e., the emotional, physical, cognitive, and behavioral symptoms previously discussed during this workshop). Remember that sometimes the symptoms themselves can be a trigger that starts the cycle of anxiety.

The following are some typical categories in which triggers might appear with examples:

Responses to Internal Stimuli:

- **Emotions**: e.g., feeling down, fear or worry
- **Mental Images**: e.g., replaying interpersonal interactions or performance experience
- **Physical State**: e.g., racing heartbeat, lightheadedness, tightness in chest
- **Thoughts**: e.g., "I might fail this test", "That person must not like me", "If someone talks to me in class, I won't be able to handle it."

#### **Responses to External Stimuli:**

- **Presence of Others**: e.g., attending a social event, meeting with a professor, spending time with roommates, family interactions
- **Physical Setting**: e.g., a classroom, open areas on campus, inside a car
- **Social Pressure**: e.g., feeling pressured to make friends, feeling pressured to perform well in school (in comparison to your peers)
- Activities: e.g., a sports event, a party, going home for the weekend

List some	triggers you	experience re	lated to	o your anxi	ety:
	List some	List some triggers you	List some triggers you experience re	List some triggers you experience related to	List some triggers you experience related to your anxi

1	
2	
3	
4	
5	
Dec. 21	

### **PART 2 Homework Assignments**

Homework 1: Complete Identifying Triggers Worksheet on page 22-23

**Homework 2**: Complete at least 1 Simple Cross Sectional Formulation worksheet for review next week (multiple blank copies provided starting on page 24)

### Homework: Identifying Triggers

Pay attention to any triggers for anxiety that you may experience over the next week. Write them down in the following categories. You may have triggers in all of the categories or you may notice triggers in only one or two categories. (Use the "other" category for triggers you feel don't fit in the options listed.)

#### **Emotions**:

1	 	 
2	 	 
3.		

#### **Mental Images:**

1	 	 	 
2	 	 	 
2			
з		 	 

#### **Physical States:**

1	 	 
2	 	 
3	 	 

#### Thoughts:

1	 	 
2	 	 
3.		
· ·		

#### **Presence of Others:**

1	 	
2	 	
3	 	

#### **Physical Setting:**

1	 	 
2	 	 
3	 	 

#### **Social Pressure:**

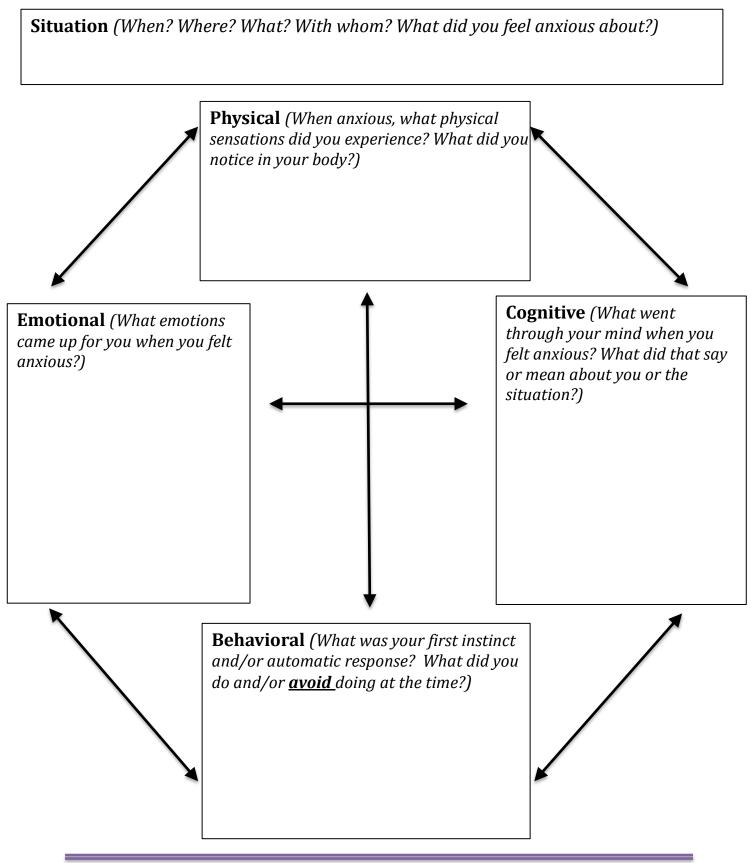
1	 
2	 
3	 

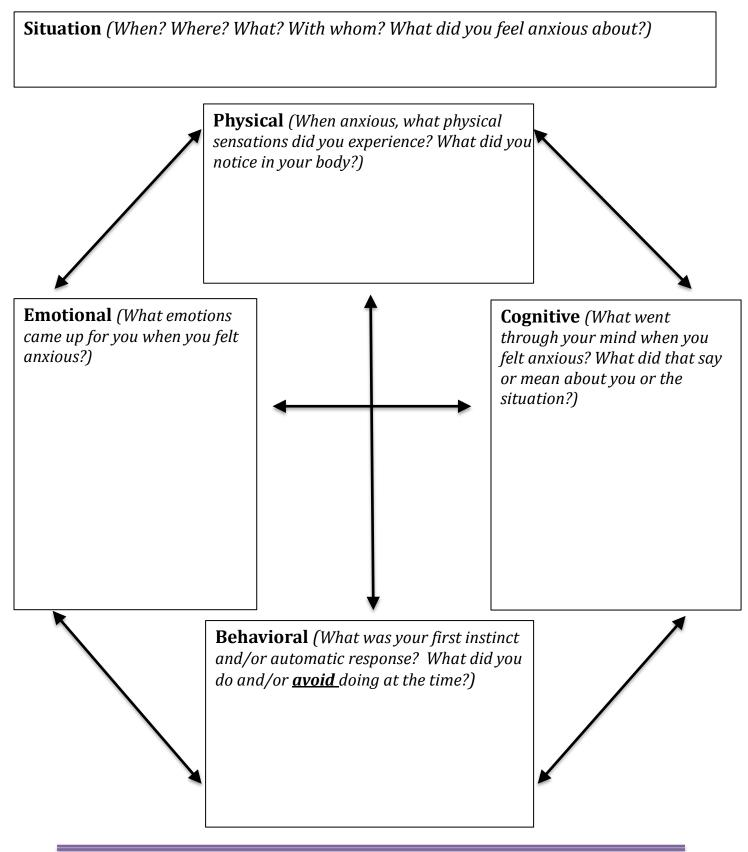
#### Activities:

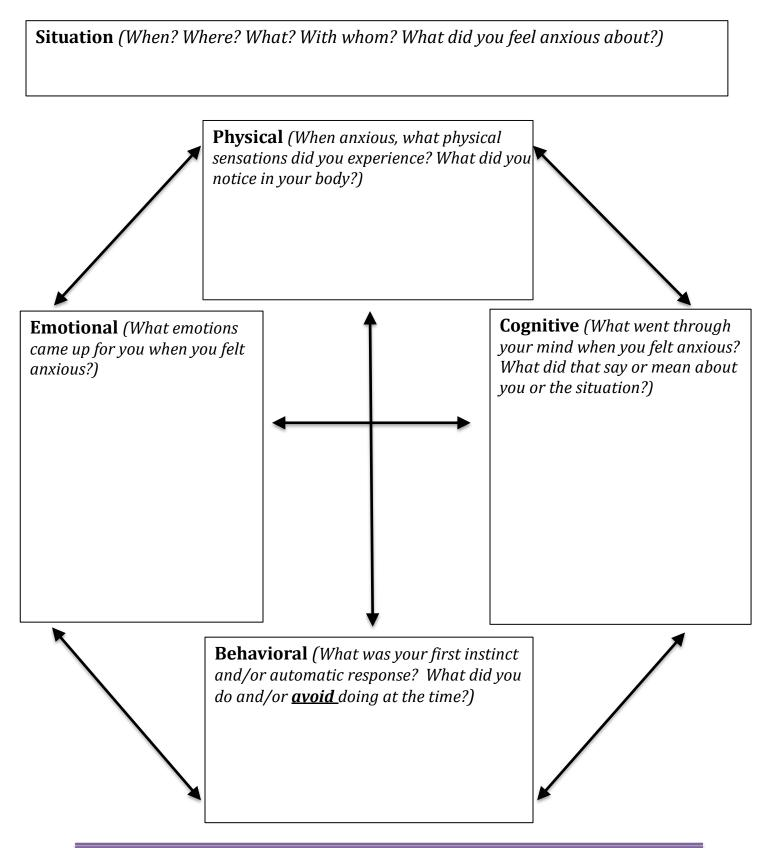
1	
2.	
2 2	
J	

#### Other:

1	 	 
2	 	 
3	 	







## PART 3: ALTERNATIVE RESPONSES, GROUNDING, AND SELF-CARE; PUTTING IT ALL TOGETHER

**Situation:** (When? Where? What? With whom? What did you feel anxious about?)

A student invited me to a party in my residence hall, but I didn't know her very well and felt anxious about going.

Alternative Thoughts and Images: (Are these	<b>Alternative Behaviors:</b> <i>(What could you do that</i>	<b>Alternative Feelings</b> : (What are feelings that
thoughts helpful? Are the anxious thoughts 100% true/accurate,	would be more helpful for you, others, &/or the situation? What are	are more helpful? What if you acted and thought differently about the
100% of the time? What are other ways of looking at this? What is	coping strategies that might be helpful?)	situation? How might these changes help you feel differently?)
the bigger picture? ) <i>I may not be as</i>	Coping Strategies I Can Use: Deep breathing	Excited Wanted
socially awkward as I think.	<ul> <li>Distract myself</li> <li>Seek support from a friend/ family</li> </ul>	Liked Hopeful
<i>If she invited me, she probably wants me there.</i>	member Do a pleasurable activity	
I might still have an okay time even if I am anxious	Use alternative response worksheet	

**Original Outcome:** (What was the original outcome?) **I stayed in my room** and watched Netflix.

**Desired Outcome:** (Using these new alternatives, what would you like the outcome to be in the future?) **I want to go to the party so that I can make** *friends. If I feel too uncomfortable, I can always leave.* 

### If you're having trouble, ask yourself these questions:

Whenever we recognize an anxiety-related thought, feeling or behavior, it can be very helpful to ask ourselves the following questions:

#### <u> Alternative THOUGHTS:</u>

- 1. What are other ways of looking at this situation?
- 2. Am I looking at the whole picture?
- 3. What might be a more helpful way of picturing this situation?
- 4. What unhelpful thinking styles might I be using here (see below)?
- 5. What is the evidence that my thoughts are true? Is there an alternative way of thinking about this situation that is more true?
- 6. What is the probability that my thoughts will happen? What are some other things that could happen that are equally, if not more, probable?
- 7. Have I had any experiences in the past that suggests that this thought might not be COMPLETELY true ALL of the time?
- 8. Can I really predict the future? Is it helpful to try? What is more helpful?
- 9. Am I exaggerating how bad the result might be? What is more realistic?
- 10. Can I read people's minds? What else might they be thinking (that's not so negative)?
- 11. If a friend or loved one were in this situation and had this thought, what would I tell them?

Common Cognitive Distortions (Unhelpful Thinking Styles)		
All or Nothing Thinking: thinking in	Fortune Telling & Catastrophizing: Predicting	
absolute, black and white categories.	the future and assuming the worst case scenario	
	will occur, even if unlikely.	
Disqualifying the Positive:	<b>Over Generalization:</b> Over applying broad	
discounting the good things that	conclusions to different situations.	
have happened.		
Mind Reading: imagining we know	Should/Must Thinking: Fixed, rigid beliefs	
what others are thinking and how	about how people should behave/act. Using	
they'll react without checking the	words like "should", "must", "ought to" or "have	
accuracy of your beliefs.	to" creating impractical expectations/standards.	
Emotional Reasoning: assuming	Labeling: assigning labels to ourselves or	
because we feel a certain way,	others.	
what we think must be true.		
Magnification or Minimization:	Personalization: blaming yourself for	
Overly exaggerating or minimizing	something you weren't entirely responsible for	
the importance of something (e.g.,	OR blaming others and overlooking ways you	
events, achievements, skills).	may have contributed to the outcome.	

#### <u> Alternative BEHAVIORS:</u>

- 1. What could I do in the moment that would be more helpful?
- 2. What's the best thing to do (for me, for others, or for the situation)?
- 3. If my feared situation happens, how will I cope? What coping skills can I use to handle my feared situation? What have I done in the past that was successful?
- 4. Am I needing to work on acceptance, letting go of control, being okay with less than perfect, or having faith in the future and myself?
- 5. Breathe: Focus your attention on your breathing. Imagine you have a balloon in your belly, inflating on the in-breath, deflating on the out-breath.

#### Alternative FEELINGS:

- 1. What might it feel like if I acted/thought differently?
- 2. When I'm not feeling this way, do I think about this situation differently?
- 3. Are there any strengths or positives in me or the situation that I might be ignoring?
- 4. What else might this anxiety be related to? Is it *really* about feeling \_\_\_\_\_?
- 5. Tell yourself: "This feeling will pass. It's a normal body reaction."

**Situation** (*When? Where? What? With whom? What did you feel anxious about?*)

Alternative Thoughts and Images: (Are these thoughts helpful? Are the anxious thoughts 100% true/accurate, 100% of the time? What are other ways of looking at this? What is the bigger picture? )	Alternative Behaviors: (What could you do that would be more helpful for you, others, &/or the situation? What are coping strategies that might be helpful?) Coping Strategies I Can Use: Deep breathing Distract myself Seek support from a friend/ family member Do a pleasurable	Alternative Feelings: (What are feelings that are more helpful? What if you acted and thought differently about the situation? How might these changes help you feel differently?)
	<ul> <li>Distract myself</li> <li>Seek support from a friend/ family</li> </ul>	
	<ul> <li>Do a pleasurable activity</li> <li>Use alternative response worksheet</li> </ul>	

**Original Outcome:** (What was the original outcome?)

**Desired Outcome:** (Using these new alternatives, what would you like the outcome to be in the future?)

**Situation:** (When? Where? What? With whom? What did you feel anxious about?)

**Original Outcome:** (What was the original outcome?)

**Desired Outcome:** (Using these new alternatives, what would you like the outcome to be in the future?)

**Situation:** (When? Where? What? With whom? What did you feel anxious about?)

Alternative Thoughts and Images: (Are these thoughts helpful? Are the anxious thoughts 100% true/accurate, 100% of the time? What are other ways of looking at this? What is the bigger picture? )	Alternative Behaviors: (What could you do that would be more helpful for you, others, &/or the situation? What are coping strategies that might be helpful?) Coping Strategies I Can Use: Deep breathing Distract myself Seek support from a friend/ family member Do a pleasurable activity Use alternative response worksheet	Alternative Feelings: (What are feelings that are more helpful? What if you acted and thought differently about the situation? How might these changes help you feel differently?)

**Original Outcome:** (What was the original outcome?)

**Desired Outcome:** (Using these new alternatives, what would you like the outcome to be in the future?)

### **Pleasant Activities**

Acting	Amusing people	Attending a concert	Beachcombing	Being alone	Being with animals	Being at the beach
Being complimented	Being coached	Being counseled	Being in the country	Being at a family get- together	Being at a fraternity/ sorority	Being with friends
Being with happy people	Being in the mountains	Being with my roommate	Being with someone I love	Being told I am loved	Being with my parents	Bird- watching
Boating/ canoeing	Budgeting my time	Buying things for myself	Buying something for someone I care about	Camping	Caring for plants	Canning/ Making preserves
Cheering for something	Collecting things	Combing/ brushing my hair	Completing a difficult task	Complimenting or praising someone	Cooking	Counseling someone
Dancing	Dating someone I like	Designing/ Drafting	Discussing my favorite hobby	Doing art work	Doing experiments	Doing favors for people I like
Doing housework	Dreaming at night	Driving long distances	Eating good meals	Exploring/ Hiking	Expressing love to someone	Feeling the presence of a Higher Power
Fishing	Fixing machines	Gardening/ Doing yardwork	Gathering natural objects	Giving gifts	Giving a party for someone	Getting up early
Getting massages	Giving massages	Going to an amusement park/ zoo	Going to a barber/ beautician	Going to a concert	Going to lectures	Going to a luncheon/ potluck
Going to a health club/ sauna/spa	Going to the movies	Going to a museum	Going on nature walks/ field trips	Going to a play	Going to a restaurant	Going to a reunion
Going to a spiritual/ peaceful place	Going to a sports event	Having coffee/tea with friends	Having daydreams	Having friends over to visit	Having a lively talk	Having lunch with friends
Having an original idea	Having spare time	Hearing jokes	Helping someone	Hiking	Horseback riding	Improving my health
Kicking sand/ pebbles/leaves	Kissing	Knitting/ crocheting	Laughing	Learning something new	Listening to the ratio	Listening to music
Looking at the stars/ moon	Making charitable donations	Making food to give away	Making a new friend	Meditating/ Doing yoga	Planning or organizing something	Playing sports
Playing cards	Playing music	Playing with a pet	Playing in nature	Playing a board game/ chess	Photography	Repairing things
Reading	Reminiscing	Riding in an airplane	Running/ jogging	Saying prayers	Seeing beautiful scenery	Seeing old friends
Sewing	Shaving	Singing	Sleeping late	Smelling a flower or plant	Seeing good things happen to people	Solving a puzzle/ crossword
Speaking a foreign language	Staying up late	Smiling at people	Taking a bath	Using my strengths	Watching TV	Writing in a journal

### Putting it all Together: My Plan for Managing Anxiety

- 1. My primary anxiety symptoms include: (**pg. 11**)
  - a. Emotional:
  - b. Physical:
  - c. Cognitive:
  - d. Behavioral:
- 2. Some of my unhelpful ways of thinking are: (e.g., all or nothing thinking, catastrophizing, etc.) **(pg. 20)**
- 3. My situational and cognitive triggers are: (e.g., unfamiliar situations, negative thoughts, etc.) (**pg. 21, 23-24**)
- 4. The most helpful grounding techniques (**pg. 41-42**):
- 5. The most helpful relaxation exercise:

- 6. The best time and place to practice relaxation exercises:
- 7. When I feel overwhelmed, it is helpful for me to: (**pg. 30-31, 35, 43**)
- 8. Positive changes I can make to help my sleep include: (e.g., no TV 30 minutes before bed, wake up at the same time daily, turn phone off, etc.)
- 9. MY GOALS: Name 2 goals you would like to achieve *over the next few months*, related to anxiety and self-care. Think: **specific, achievable, and measurable**.
  - a. Name 2 goals you would like to achieve related to ANXIETY (e.g., Thinking about the strategies you find most helpful, what would you like to try, how often, when, etc.?)
    - i. \_\_\_\_\_
    - ii. \_\_\_\_\_\_
  - b. Name 2 goals you would like to achieve related to SELF-CARE: (What will your self-care look like over the next few months? These could be goals related to nutrition, exercise, sleep, schoolwork, leisure activities, etc.)
    - i. \_\_\_\_\_\_ ii. \_\_\_\_\_
- 10. Reminder about plan and goals:

# APPENDIX

### JMU CC Feedback Survey



If you completed this workshop in person, scan/click the QR code above to complete a Feedback Survey for this workshop.

### **Stress versus Anxiety**

Everyday Anxiety (Stress)	Clinical Anxiety
In response to a known environmental factor	In response to an unknown source or in response to the experience of stress
Symptoms go away when the stressor goes away	Symptoms remain despite no identifiable stressor
Worry about living away from home for the first time, passing a class, a romantic breakup, or other important life events	Constant and unsubstantiated worry that causes significant distress and interferes with your daily life
Embarrassment or self- consciousness in an uncomfortable or awkward social situation; feeling nervous about meeting new people	Avoidance of social situations due to fear of being judged, embarrassed, or humiliated
Feeling nervous or sweating before a big test, class presentation, stage performance, or other significant event	Panic attacks that seem out of the blue and preoccupation with the fear of having another one
Realistic fear of a dangerous object, place, or situation (e.g. fear of poisonous snakes)	Irrational fear or avoidance of an object, place, or situation that poses little or no threat of danger (e.g. fear of elevators)
Making sure that you are healthy and living in a safe environment	Performing uncontrollable repetitive actions, such as excessive cleaning, checking, touching or arranging

#### Adapted from: http://www.adaa.org/understanding-anxiety

### **Understanding Anxiety Disorders**

While anxiety is a normal and adaptive experience for everyone, anxiety disorders are characterized by significant distress or impairment in social, academic/occupational, or other important areas of functioning (e.g., your general ability to function in life).

Some of the most common anxiety disorders include:

Generalized Anxiety Disorder:	Chronic and unrealistic worry that feels difficult to control about everyday things (i.e., things that do not worry most people)
Social Anxiety Disorder:	Chronic worry solely related to social situations
Panic Disorder:	Characterized by episodes of "panic" that include things like: adrenaline surge, fear of losing control, chest pain, racing heart, shortness of breath, dizziness
Phobias:	Specific fears that are excessive in nature and often lead to avoiding that which is feared (e.g., public speaking, heights, tunnels, etc.)
Obsessive-Compulsive Disorder:	Excessive rumination (thinking) with repetitive behaviors to reduce anxiety

### **Grounding Exercises**

When people become overwhelmed with distressing thoughts or feelings, including intense anxiety, activities that keep your mind and body connected (called "grounding") can be helpful in regaining a sense of stability and mental focus. The following are a number of grounding exercises to choose from to help firmly anchor you in the present moment and provide you with space to choose where to focus your energy. **You may need to try multiple different exercises to find one or two that work best for you.** 

- 1. Remind yourself of who you are now. State your name, age and where you are right now.
- 2. Take ten slow deep breaths. Focus your attention on each breath on the way in and on the way out. Say the number of the breath to yourself as you exhale.
- 3. Splash water on your face or place a cool wet cloth on your face.
- 4. Pay purposeful attention as you hold a cold (non-alcoholic) beverage in your hands. Feel the coldness, and the wetness on the outside. Note the taste as you drink. You can also do this exercise with a warm beverage.
- 5. Find a "grounding object" to hold, look at, listen to, and/or smell. This could be a soft object such as a pillow or stuffed animal, a smooth stone you found on the beach, a picture of a beautiful scene or loved one, and/or any other object that represents safety or comfort.
- 6. Listen to music. Pay close attention and listen for something new or different.
- 7. If you wake up suddenly during the night and feel disoriented or distressed, remind yourself who you are and where you are. Look around the room and notice familiar objects and name them. Feel the bed you are lying on, the softness of the sheets or blankets, the warmth or coldness of the air, and notice any sounds you hear. Remind yourself that you are safe.

- 8. Feel the clothes on your body, whether your arms and legs are covered or not, and the sensation of your clothes as you move in them.
- 9. While sitting, feel the chair under you and the weight of your body and legs pressing down on it.
- 10. If you are lying down, feel the contact between your head, your body and your legs, as they touch the surface you are lying on. Starting from your head, notice how each part feels, all the way down to your feet, on the soft or hard surface.
- 11. Stop, look, and listen. Notice and name what you can see and hear nearby and in the distance.
- 12. Look around you, notice what is front of you and to each side, name first large objects and then smaller ones.
- 13. Get up, walk around, take your time to notice each step as you take one then another.
- 14. If you can, step outside, notice the temperature, the sounds around you, the ground under your feet, the smell in the air, etc.
- 15. "54321" Grounding Exercise:
  - $\circ~$  Name 5 things you can see in the room with you.
  - Name 4 things you can feel (tactile; e.g. "chair on my back" or "feet on floor")
  - $\circ~$  Name 3 things you can hear right now
  - Name 2 things you can smell right now
  - $\circ$  Name 1 good thing about yourself
- 16. Write and/or say grounding statements
  - $\circ~$  This situation won't last forever
  - This too shall pass.
  - $\circ~$  I can ride this out and not let it get me down.
  - My anxiety/fear/sadness won't kill me; it just doesn't feel good right now.
  - These are just my feelings and eventually they'll go away.

#### Adapted from: <u>http://www.livingwell.org.au/well-being/grounding-exercises/</u>

### **Breathing Exercises**

#### Belly (or Diaphragmatic) Breathing

You can do this exercise in any position, but it is helpful to do this exercise while lying down when first learning belly breathing.

- 1. Lie comfortably on your back, with a pillow under your head, your knees bent and your back flat. You can stretch your legs out if that's more comfortable.
- 2. Place one hand on your belly and one hand on your upper chest.
- 3. Inhale slowly and expand your belly as you breathe so that your lower hand moves with your belly. The hand on your chest should remain as still as possible.
- 4. Slowly exhale, focusing on the movement of your belly and lower hand as it returns to its original position.
- 5. Repeat steps 3 & 4 for several minutes, always focusing on the movement of the belly as you breathe. If your mind wanders, gently bring your attention back to your breathing.

#### **Breath-Counting Exercise**

This exercise focuses on the use of counting with the rhythm of the breath. Start with a short period of time and gradually increase the time. Set a timer so that you do not have to worry about when to stop.

- 1. Find a comfortable position. Take several deep breaths and settle into yourself. You may either close your eyes or keep them open, depending on your own comfort. If you keep them open, fix them on an object or a spot on the floor about four feet in front of you. Your eyes may be either focused or unfocused.
- 2. Take deep, comfortable breaths. Notice your inhalation. The pause between inhaling and exhaling, your exhalation, and the pause before starting again.
- 3. As you inhale, count, "one…" As you exhale, count, "two…" Inhale, "three…" Exhale, "four…" Continue until you reach 10 then start over.
- 4. If you lose count, simply begin with "one" on your next inhalation.
- 5. If you notice your mind has wandered, gently notice this, and return your focus back to counting your breath.
- 6. If you notice any body sensations catching your attention, focus on that sensation until it fades. Then return your attention back to counting your breaths.

#### **JMU Campus Resources**

Counseling Center Workshops: https://www.jmu.edu/counselingctr/services/workshops.shtml

Counseling Center's Oasis (Relaxation) & Studio (Creative Arts) Self Care Spaces: : <u>https://www.jmu.edu/counselingctr/services/self-care-spaces.shtml</u>

JMU's Serenity Center | The Union, Room 245 https://www.jmu.edu/union/in-the-union/serenity-center/index.shtml

ENGO 0301 Massage Chair Relaxation Space

TDU's Recliner Lounge

Union (Warren) 4th floor Airport Lounge

<u>JMU Interfaith Chapel</u>: 4<sup>th</sup> floor of Union (Taylor):

UREC Meditation Room (3rd floor)

UREC offers a variety of group exercise classes including relaxation yoga, an aquatics center, & more: <u>https://www.jmu.edu/recreation/index.shtml</u>

UREC also offers massage services <u>https://www.jmu.edu/recreation/services/massage.shtml</u>

JMU Arboretum Grounds, Trails, & Labyrinth: <u>http://www.jmu.edu/arboretum/</u>

JMU's Learning Success Strategies (LSS) <u>http://www.jmu.edu/lsi/</u> offers individualized academic coaching designed to improve test taking, time management, reading comprehension, note taking, critical thinking, etc.

#### **Off Campus Outdoor Resources**

Biking and Walking Paths: <u>https://www.harrisonburgva.gov/biking-walking-paths</u>

Harrisonburg City Parks: <u>https://www.harrisonburgva.gov/parks</u>

Shenandoah National Park: https://www.nps.gov/shen/index.htm

#### **Online Mindfulness & Meditation Resources**

Koru Mindfulness Free Meditation & Mindfulness Resources

Mayo Clinic Stress Reduction Website http://www.mayoclinic.com/health/mindfulness-exercises/MY02124

Cal Poly SLO Counseling Services - Guided Meditations https://www.youtube.com/playlist?list=PLI44jVzqiSNuYrPNPWHc6BTqrwBXtlhrS

Meditation Oasis <u>www.meditationoasis.com</u>

Mindful <u>www.mindful.org</u>

Mindfulness Research Guide <a href="http://www.mindfulexperience.org/">http://www.mindfulexperience.org/</a>

UCLA Mindful Awareness Research Center- Guided Medications <a href="http://marc.ucla.edu/body.cfm?id=22">http://marc.ucla.edu/body.cfm?id=22</a>

#### Apps for your Smartphone, Tablet, or Computer

ACT Coach Breathe2relax Breathing techniques by Hemalayaa CBTi-Coach Mindfulness Coach Mindshift T2 Mood Tracker Take a break!

#### **Books for Further Reading**

The Anxiety and Worry Workbook, by Clark & Beck (2012) The Anxiety and Phobia Workbook, by Bourne (2011) Get Out of Your Mind and Into Your Life, by Hayes & Smith (2005) The Mindful Way Workbook, by Teasdale, Williams, Segal, & Kabat-Zinn (2014) Wherever You Go, There You Are: Mindfulness Meditation in Every Day Life, by: Jon Kabat-Zinn (2005) The Mindfulness Workbook: A Teach Yourself Guide ,by Langley (2013) Self Esteem: A Proven Program of Cognitive Techniques for Assessing, Improving, and Maintaining Your Self-Esteem, by: McKay and Fanning (2016) The Relaxation & Stress Reduction Workbook, by Davis, Robbins, Eshelman & McKay (2008)